# **Unit 8.** Identify grammatical functions of words.

## A. LOGGING ON

### 1. Goals

In this unit

You will learn how to identify the different parts of speech: nouns, pronouns, verbs, adjectives, and adverbs.

You will practice:

- writing sentences with adjectives: e.g. She has a <u>wonderful</u> idea.
- using verbs effectively: e.g. They studied for the exam.

selecting adverbs appropriately: e.g. He listens <u>attentively</u>.

#### 2. Vocabulary

Instructions: Match the following parts of speech with their appropriate use in the following sentences.

1. \_\_\_\_\_ is very expensive.

- 2. \_\_\_\_\_ lives in Alajuela.
- 3. He drives \_\_\_\_\_.
- 4. The university \_\_\_\_\_ many majors.
- 5. Lucas has an \_\_\_\_\_ job.
- 6. I like hiking \_\_\_\_\_ scuba diving.
- 7. The students \_\_\_\_\_\_ spent vacations in Mexico.

#### A. interesting B. spent

- C. she
- D. It
- E. university
- F. safely
- G. and

#### 3. Warm-up

Complete the following story about a family by dragging the different words and phrases to their corresponding boxes.

There are five in the Mendez family. Juan Mendez and
wife, Sandra, their daughter, Elena, their, Marco and
Carlos. They in Heredia, about hour from San José. Mr.
Mendez works as an Mrs. Mendeza doctor.
They go to work early every morning. Elena, Marco and Carlos go to school
, too . In the afternoon, they do several things. Elena
to piano classes. Marco plays soccer with some friends. Carlos
driving lessons. He wants to be a driver.
, the Mendez family is all together. They have dinner
together. They are a family.

#### WORDS AND PHRASES: PEOPLE HAPPY HIS **SAFE** LIVE AT GOES ALWAYS SONS IN THE AND HAPPY AN **ENGINEER** IN THE IS **IS TAKING**

### 4. Your turn

Choose words from the different categories and form coherent sentences.

VERB	NOUN	ADVERB	PRONOUN	ADJECTIVE	ARTICLE	PREPOSITION
Call	House	Rapidly	His	Tall	А	Next to
Ran	Book	Patiently	Ι	Big	The	Near
clean	Song	Well	That	Large	an	on
Buy	Mother	Immediately	Не	yellow		beside
Sing	Father	Slowly	Him	Small		under
Pay	student	late	She	Green		In front of
Read	bus	desperately	This	Long		But
Study	dog	carefully	her	high		in
take	class	softly	they	strange		after
bring	friend		my	intelligent		to

\* Students can add other words if they wish.

## **B. TURN IT UP.**

### 1. Pre-listening

Read to the following passage and write three nouns, four verbs, two adjectives, three adverbs, and four pronouns to the column they correspond.

#### **Reading:**

When Nestor was a little donkey all the other donkeys laughed at him because of his very long ears. His mother was always saying "Ears Nestor"! One day the owner put Nestor out into the cold and snowy night. Well, I mean to tell you, Nestor's mother became very upset, and caused a big scene. She kicked and brayed and darted right out of that shelter. Yes, she left the warmth of the stable to find and protect her son.

When at last she did find him, (She saw his ears sticking up out of a snow bank) she laid her body over Nestor to protect him from the cold. At last the storm passed and the sun came out, but poor Nestor had no mommy, she had given up her life to save her son.

Poor Nestor began to cry, he just wandered around with no place to go and no one to love him.

http://www.indianchild.com/short stories for children.htm

Nouns	Verbs	Adjectives	Adverbs	Pronouns

#### 2. While- Listening

Look at these words. Listen to the sentences. Put the correct word on each line.

Come Are Like		guess has feeling		don't work watching		going know parachuting
a.	He is	fine now.				
b.	Why	_ you	?			
c.	Ι			·		
d.	What time	you			?	
e.	Ι			yet.		
f.	Не		_ to _			·
g.	Ι		are	ound 2:00.		
h.		with	us.			
i.	I					·

### **3. Post- Listening**

Listen to the answers. Which question goes with the answer? Click on the right answer.

- a. 1. Did it rain a lot?
  - 2. Does she live in Cartago?
  - 3. Did the sun come out?
- b. 1. Does she like action movies?
  - 2. Did it snow?
  - 3. Does she travel by bus?

- c. 1. Is she taller than her sister?
  - 2. Is she blonde?
    - 3. Is your brother older than  $\frac{1}{2}$
    - you?
- d. 1. How do I get to the post office?
  - 2. Is there a bank near here?
  - 3. Do you go to school by bus?

	d.	c:	<u>ە</u>		a.	ANSWERS:
turn left. It's on corner.	Go straight ahead and	No, I'm older than him.	No, she likes westerns.	can go the beach.	Yes, it's great. Now we	ERS:

#### 4. Pronunciation

Listen to the pronunciation of the following contractions.

- -He's a student.
- -They're friends.
- -l'm an engineer.
- -We're studying English.
- -She's tall and cute.
- -You're working hard.

## **C. SYSTEM TOOLS**

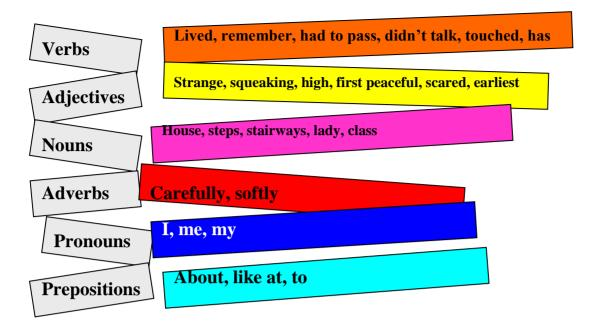
### 1. Read and understand

Read the following paragraph and notice the parts of speech below.

#### The Stairway by Toshiki Yamazaki

When I was two or three years old, I lived in a house that had a strange atmosphere. I do not **remember** anything **about** the house except the stairway. It was dark, squeaking, and quite narrow, and its steps were a little high for me to climb up. From the bottom of the **stairway**, it seemed **like** an endless climb to the top. Beyond the darkness at the top of the stairway, there was a middle-aged elegant lady learning against the wall. I had to pass her every time I went to my room, for my room was the first room from the stairs on the second floor. The lady wore a beautiful light blue dress with a quiet pattern, and her **peaceful** eyes looked at me as I climbed the stairs slowly. As I carefully climbed the last step, her eyes became fixed on me. I was scared, yet I was also curious about the lady. She didn't talk, nor she did move. She just stood there steadily and watched me climbed up the stairs fearfully. One day I touched her softly, but she did not react or blink. She just kept staring at me with her glittering eyes. Later, we moved out of the house, and I never saw her again. Now I know that the lady was a mannequin. My aunt, whom I lived with, used it for her dressmaking **class**. I did not know **my** mother. Maybe I imagined that the mannequin standing at the top of the stairs was my mother. That stairway with the strange atmosphere has an important place in my earliest memories.

Taken from "Introduction to Academic Writing.", p.49



### 2. Rules

Notice the different parts of speech.

Parts of Speech	Examples:
NOUNS	The age of my daughter is three. The air is quite clear today. He provided an excellent answer to my question. I love a good red apple after dinner.
ADJECTIVES	The big blue bag is in the drawer. He provided an excellent answer. I love a good red apple for dinner. He was surprised. They bought a grammar book.
PRONOUNS	They studied hard last week. She gave him his birthday present. That car is ours. He bought himself a pair of tennis shoes.
PREPOSITIONS	I used to live at 34 Main Street. The book is on the table. The temperature is below 34 degrees. The bank is in front of the bookstore. I enjoy being among friends. This novel is about mountain climbers.
ADVERBS	They enjoyed the film immensely. I always do my homework on time. I pay my rent monthly. The little girl ran quickly. My passport is here in my bag. I am going to the shops next week.

#### **Practice 1.**

Go back to the text and classify as many parts of speech as follows into the following categories.

Nouns	Verbs	Pronouns	Adjectives	Adverbs

#### **Practice 2.**

Do the tasks related to the parts of speech.

#### Circle the correct pronoun to complete each sentence.

- 1. Although (he, him) said he would help, I did all the job
- 2. Every time Raul gets into trouble, I have to help (he, him).

#### Write a preposition to complete each sentence.

3	Dad climbed the stairs to check the boys' room.	
4.	After searching an hour, I finally found my keys a drawer.	

#### Write whether the underlined word is a *noun* or an *adjective*.

5.	 The actors devote all of their <u>time</u> into learning their lines.
6.	 We want to go to the <u>movies</u> tonight.
7.	 We bought a <u>delicious</u> ice cream this morning
8.	 She's wearing a <u>long-sleeved</u> sweater.

#### Write whether the underlined word is a noun or a verb.

9.	The new documentary explains the importance of safe driving.	
10.	The <u>professor</u> was reviewing the lessons for the final exam.	

Adapted from: http://www.edhelper.com/language/parts\_of\_speech\_review6105.html

### **Practice 3.**

Fill in the blanks of the following sentences with the correct part of speech. Choose the words from the box.

Mountains About With Attended	meeting spent at I	he her enjoy	you quickly excellent
--	-----------------------------	--------------------	-----------------------------

- 1. \_\_\_\_ had an \_\_\_\_\_ farewell dinner.
- 2. What did \_\_\_\_\_ ask \_\_\_\_\_ to do?
- 3. The businessmen \_\_\_\_\_\_ the \_\_\_\_\_ successfully.
- 4. She finished homework as \_\_\_\_\_\_ as possible.
- 5. \_\_\_\_\_ friends surprised \_\_\_\_\_ a birthday party.
- 6. We talked \_\_\_\_\_ old times.
- Many people \_\_\_\_\_\_ hiking and skiing.
   Last week, we \_\_\_\_\_\_ some time \_\_\_\_\_ the \_\_\_\_\_.

### 3. Your turn

#### Write sentences with the following parts of speech provided.

Lucas	 	 	
near	 	 	
after			
them			
She			
university			
happily			
blue			

## **D. SCAN IT**

#### 1. Pre-reading

Read the paragraph and click on the answers.

We packed and loaded up the car. My mother checked all around the house and then locked the doors. My brother closed the windows, and my sisters pulled out electrical plugs. I was excited so I was in the car before everybody. At last we were ready to leave. A neighbor waved as we pulled out of the driveway. We were going on our vacation.

- 1. Neighbor names a \_\_\_\_\_\_. a. thing b. person c. place
- 2. House names a \_\_\_\_\_\_. a. thing b. person c. place
- 3. Car names a \_\_\_\_\_\_. a. thing b. person c. place
  4. Packed, loaded up, checked are verbs in the \_\_\_\_\_\_. a. present b. past
- 5. Electrical is a \_\_\_\_\_\_ in the sentence. a. noun b. verb c. adjective

#### 2. Reading

Read the text and click on the letter that best completes the sentence from the text. (Story taken from "Even More True Stories: An Intermediate Reader" by Sandra Heyer. Pg. 67 LONGMAN)

#### A KILLER IN THE BACKSEAT

Have you heard this story? At 2:00 a.m., a young nurse left the hospital where she worked, (xxxx) her car, and headed for home. On the way home, she stopped at an (xxxx) for milk. As she (xxxx) for the milk, the cashier reminded her to be careful. "you know about the murder, don't you?" he asked (xxxx).

Of course she knew about the murder. A few weeks ago, a local woman (xxxx) had been driving alone late (xxxx) night had been murdered. The police were still looking for the killer.

The woman got into her car, locked the doors, and pulled out of the parking lot. A man in a pickup truck pulled out right behind her and followed her, staying just inches from her rear bumper. Every few seconds, he turned on his (xxxx) lights.

Her heart pounding, the woman sped home. When she pulled into her (xxxx), the man in the pickup truck pulled in right (xxxx) her. The woman threw open the car door and ran toward the house. Halfway to the front door, she fainted.

When the woman came to, she saw a man kneeling beside her. He was the man in the pickup truck!!!. "It's OK," the man said and pointed to another man lying on the ground nearby. The (xxxx) hands and feet were tied.

"I'm the one who followed you," (xxxx). "I had just pulled into the parking lot of the all-night store when I saw a man get into your car and crouch down in the backseat. Then you came out of the store and got into the car. There was nothing I could do, but follow you. I turned on the bright lights every time the guy popped up from the backseat to let him know that I was behind you. When you got out of the car, he tried to run away as (xxxx) as possible. I hit him with my tire iron. He had a knife, (xxxx) he didn't get a chance to see it. The police are on their way here. (xxxx) sorry I scared you." "That's all right," the woman said. "You saved my life. Thank you".

1. At 2:00 a.m., a young nurse left the hospital where she worked, (xxxxx) her car, and headed for home.

- a. ran from
- b. got into
- c. bought
- 2. On the way home, she stopped at an (xxxx) for milk.
  - a. garage
  - b. pharmacy
  - c. all-night store
- 3. As she (xxxx) for the milk,
  - a. pays
  - b. will pay
  - c. was paying
- 6., he asked (xxxx).
  - a. her
  - b. him
  - c. she

7. A few weeks ago, a local woman (xxxx) had been

driving alone late	(xxxx) night had been murdered.
a. where	a on

		u.	011
b	o. wh	no b.	in
С	. wh	nich c.	at

8. Every few seconds, he turned on his (xxxx) lights.

- a. green
- b. red
- c. bright

9. When she pulled into her (xxxx), the man in the

- pickup truck pulled in right (xxxx) her
  - a. house a. next to
  - b. driveway b. across from
  - c. door c. behind
- 10. The (xxxx) hands and feet were tied.
  - a. men
  - b. man's
  - c. man
- 11. "I'm the one who followed you," (xxxx).
  - a. the stranger say
  - b. the stranger is saying
  - c. the stranger said

12. When you got out of the car, he tried to run away as (xxxx) as possible.

- a. happily
- b. quickly
- c. sadly

13. He had a knife, (xxxx) he didn't get a chance to see it.

- a. and
- b. but
- c. or
- 14. (xxxx) sorry I scared you.
  - a. He's
  - b. She's
  - c. I'm

#### 3. Post- reading

Read the text and find.

- a. two phrases that contain : article, adjective, noun
- **b.** five verbs in the past tense
- **c.** two verbs in the progressive form
- **d.** two prepositional phrases that indicate place
- e. two sentences that start with a personal pronoun
- f. two sentences that contains a possessive pronoun

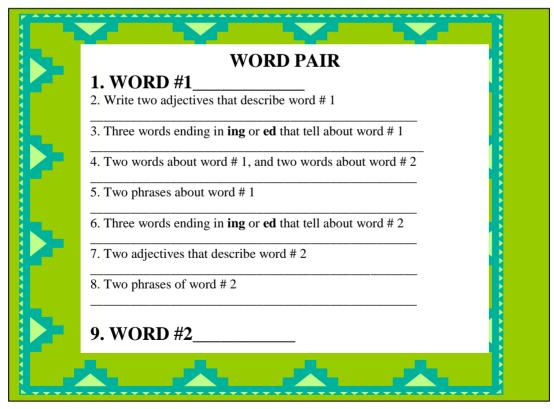
## E. TYPE IT UP

## Wríte a poem

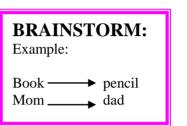


Do these three steps before you write:

- 1. Brainstorm a list of nouns of your interest
  - Write the opposite of these nouns
  - Choose the most interesting pair
- 2. Design a Plan
  - Write one word of the pair on the top of the page
  - The other word of the pair on bottom of the page
  - Follow instructions on the page



3. Conferencing: Share your chart with a partner. Make any corrections of words when necessary.




#### 2. Writing

\*Write your first draft of the poem

\*Give a title

- \* Write your name: "by....."
- \* Use the nouns, adjectives, verbs, adverbs, phrases from Stage 1 (pre-writing)
- \*Keep in mind the following:
- Opposite nouns are written on line 1 and line 9
- Adjectives are used on lines 2 and 8 to describe the nouns in lines 1 and 9
- Lines 3 and 7 have words that end in ing or ed for each noun
- Vivid words are used that quickly bring interesting images to mind (lines 4 and 6)
- Figurative words may be used to bring nouns to life (line 5)

\* Decorate your poem with pictures or drawings related to your topic



#### SAMPLE POEM:

#### 3. Post-Writing

Form groups of five for reading and sharing the students' poetry. Have students analyze the meaning behind each poem.

\*\*\*\*(Adapted from: "The Write Direction" by Lindamichelle Baron & Sharon Sicinski-Skeans. Modern Curriculum Press, Parsippany, New Jersey)

## **F. LOGGING OFF**

### **TEAM PROJECT:**

**General Description:** Students have been writing different types of paragraphs during the year. A way of motivating students to continue writing is by publishing their paragraphs or short essays. Each group will be creative in this type of publication and a contest with judges will determine which newsletter has the most creativity.



### **Objectives:**

- 1. To value students' writings: stories, poems, descriptions.
- 2. To publish students' writings.
- 3. To read classmates' poems, writings, stories, descriptions

**STEP 1.** Form groups of five students as follows:

Roles	Job Description	Student's Name
Student 1 Leader	Sees that everybody uses English Sees that everybody participates Presents the product	
Student 2 Secretary	Writes information about project	
Student 3 & 4 Designer	Designs layout and adds artwork	
<b>Student 5</b> Assistant	Helps secretary and designer with their work	

**STEP 2.** Collect as many writings as you can from your classmates and from yourselves.

**STEP 3.** You cannot publish all of them, so choose the best ones. Design a criterion for the selection.

**STEP 4.** Use Publisher and choose the design for your newsletter. Make sure to choose appropriate pictures or drawings to decorate your newsletter. Invent a title for your newsletter. Publisher guides you...

**STEP 5.** When you start writing the paragraphs, you should check spelling, capitalization, punctuation, etc.

### **SEARCHING THE WEB**

• Check this website and create a funny story.

http://pbskids.org/itsmylife/body/solosports/create\_story.html

• Go to these websites and practice vocabulary.

http://pbskids.org/adventures/treasurebox/aurora\_card.html (CARDS)

http://pbskids.org/adventures/treasurebox/hiddenword/index.html (WORD GAME)

http://pbskids.org/adventures/treasurebox/games.html (GAMES)

## **SELF-ASSESSMENT UNIT 8**

In this unit you have learned how to identify the different parts of speech: nouns, pronouns, verbs, adjectives, and adverbs. Rate your comfort level.

### Skills

I can write sentences with adjectives.  $\square$ 

I can use verbs effectively.

I can select adverbs appropriately.

I can pronounce contractions appropriately.  $\Box$ 

I can classify words depending on the part of speech they belong to.  $\Box$ 

I can differentiate pronouns.

I can use prepositions appropriately.

I can complete a reading selection with correct parts of speech.

I can write a poem using different parts of speech.

I can design a newsletter with my classmates' different poems and stories.

I can practice the different parts of speech with several web links.

### **Self reflection**

1. What was the most useful thing you learned in this unit?

2. How will this help you in real life?